

# str

#### **Wiener Tourismusverband Webinar**

Typhaine Blanco | Business Development Manager, IP EMEA Denise Seeholzer | Regional Account Manager DACH

August 5<sup>th</sup>, 2021



Source: 2021 STR, LLC / STR Global, Ltd. trading as "STR". © CoStar Realty Information, Inc. Any reprint, use or republication of all or a part of this presentation without the prior written approval of STR is strictly prohibited. Any such reproduction shall specifically credit STR as the source. This presentation is based on data collected by STR. The information in the presentation should not be construed as investment, tax, accounting or legal advice.



## 1.

STR What we do

## 2.

The international hotel landscape

3.

Performance Update Vienna **4** Benchmarking

Source: STR. 2021 © CoStar Realty Information, Inc.

### The world's largest hotel performance sample





| over |              |
|------|--------------|
| 25   | years        |
| 33   | of expertise |



**68,000** Hotels

9.1 million Rooms

#### What we do





#### **Performance Reports**

Occ, ADR, RevPAR Supply/Demand Revenue P&L

#### **Research Studies**

Event Impact Regional Performance Reviews Whitepapers Ad Hoc studies

#### **Supply Reports**

Existing supply Future supply Pipeline Characteristics



#### Analysis

Compression Day of Week Event Impact Bespoke client reporting



#### **Forecast Reports**

Main KPIs 5 years/6 quarters/ 18 months Macro economic input Micro economic input

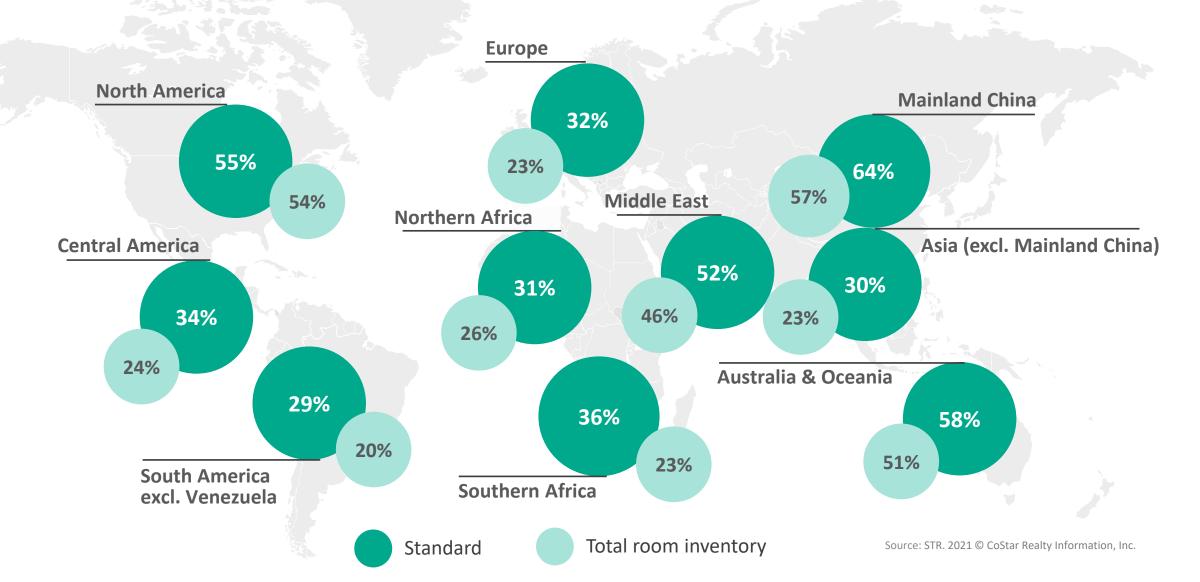


## The International Hotel Landscape

#### **Recovery occupancy race worldwide**

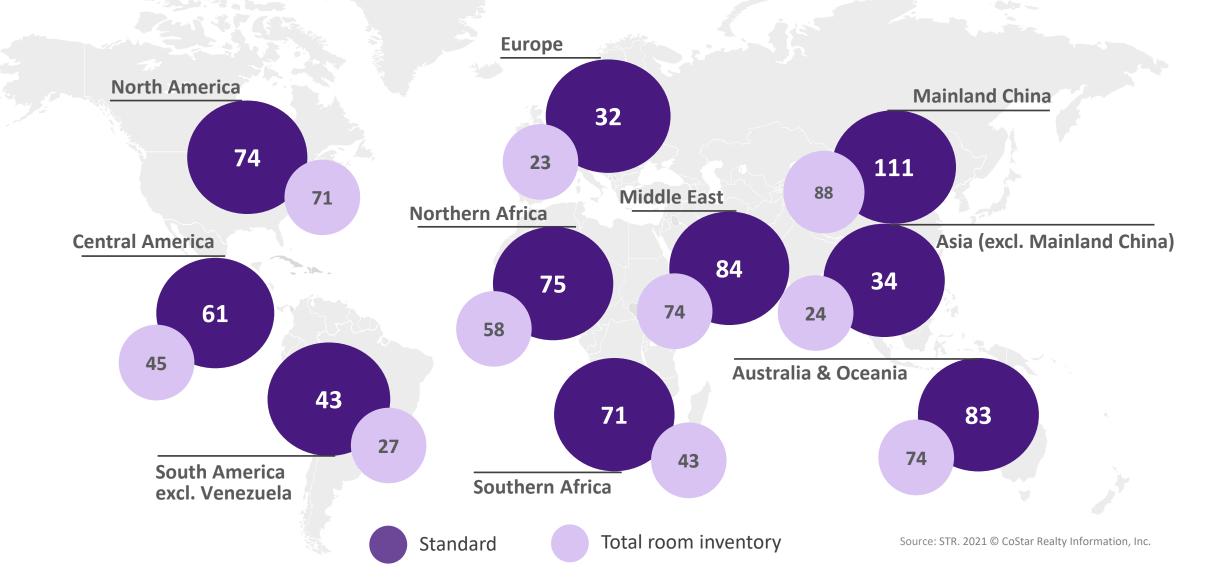
Occupancy, open hotels (standard) & total room inventory (TRI), May 2021





## **RevPAR indexed to 2019 shows an even greater divide in recovery**

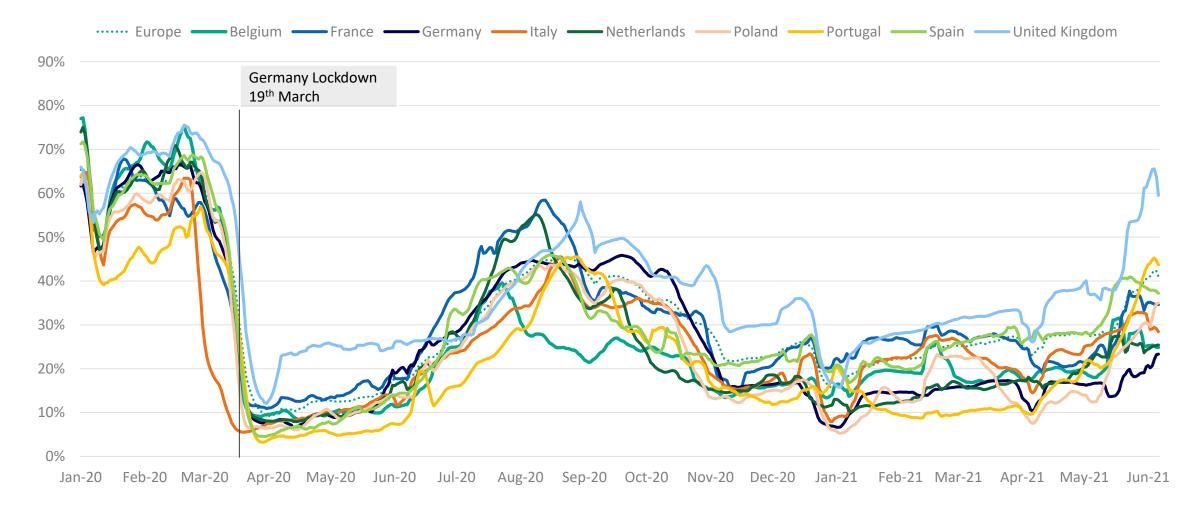
RevPAR index to 2019, CC, USD, open hotels (standard) & total room inventory (TRI), May 2021



## **Open hotels' occupancy bounced to 65% in the UK!**

str

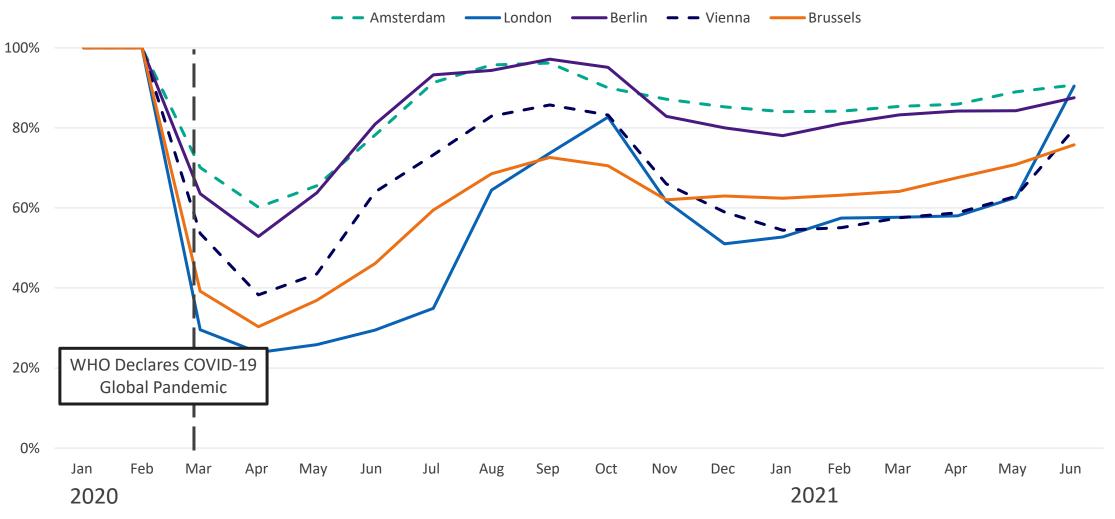
Rolling 7 days Occupancy (Standard) to June 6 2021



### Almost all open for business

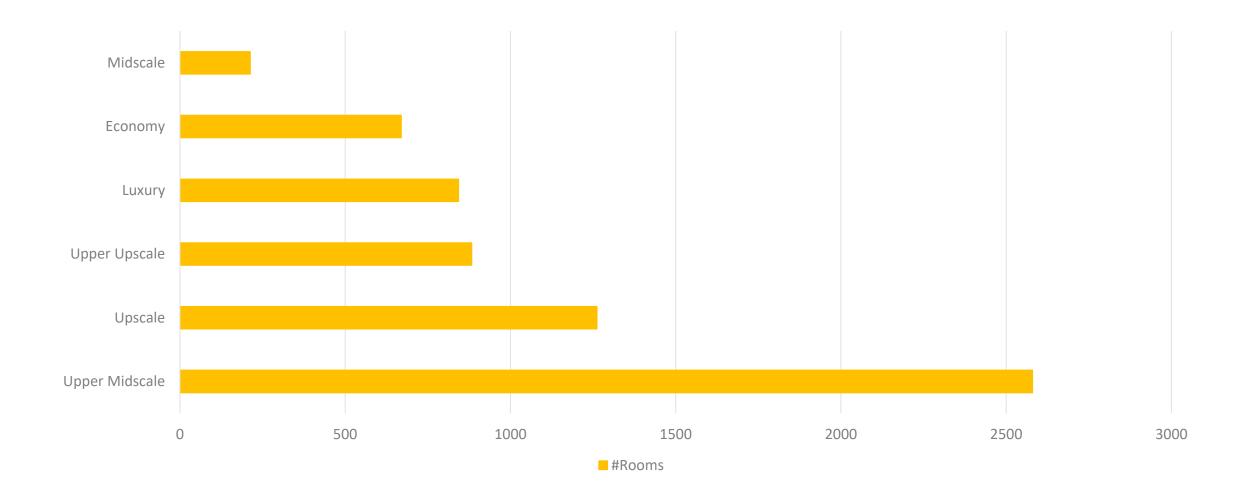
str

#### STR Sample Rooms Open – January 2020 through June 2021



## 20,737 upcoming rooms in Austria...

Number of rooms in the Vienna pipeline by class. Data retrieved from AM:PM





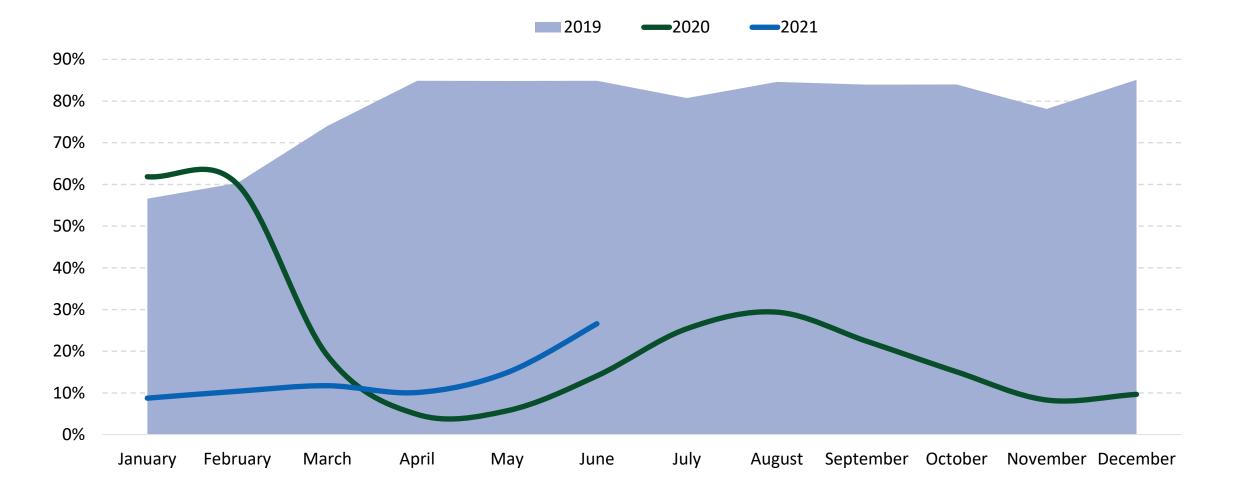


## Performance Update Vienna

### **Vienna – Monthly Occupancy**

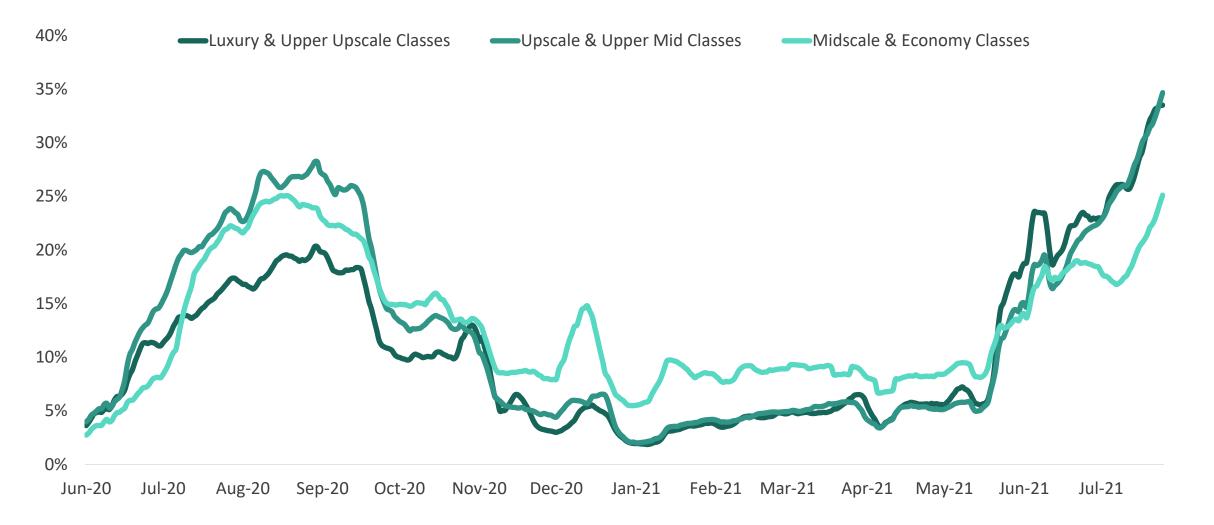


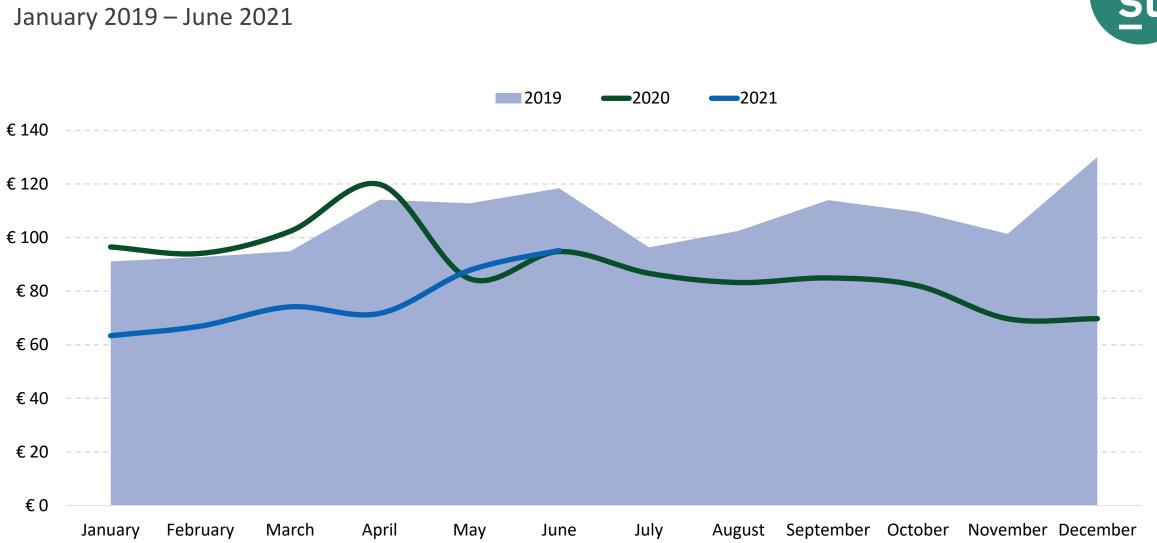
January 2019 – June 2021



### **Occupancy based on Class, and the winner is....**

#### Vienna, R7 Occupancy, 1 June 2020 – 25 July 2021



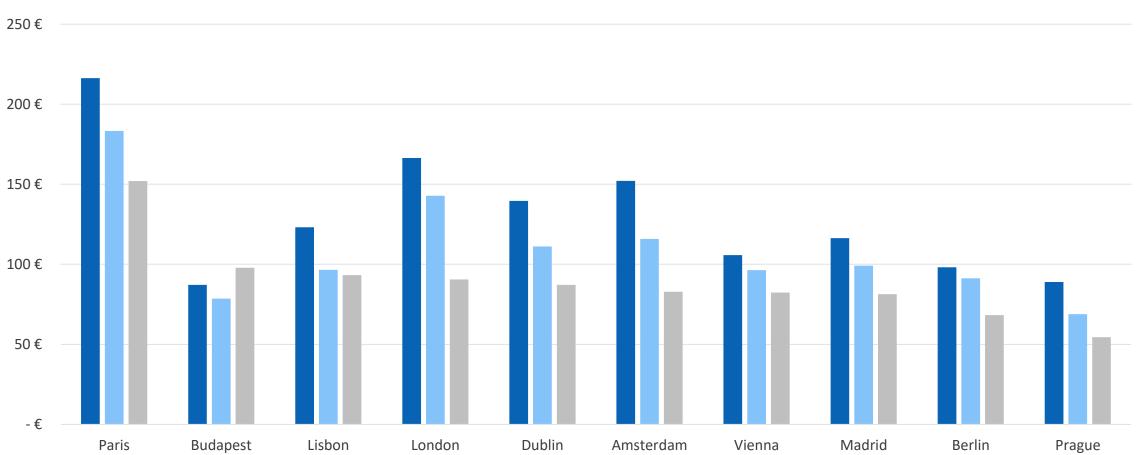


## Vienna – Monthly ADR

str

#### **ADR International Markets**

Select European cities, ADR, EUR, 2019, 2020, 2021 JUNE YTD

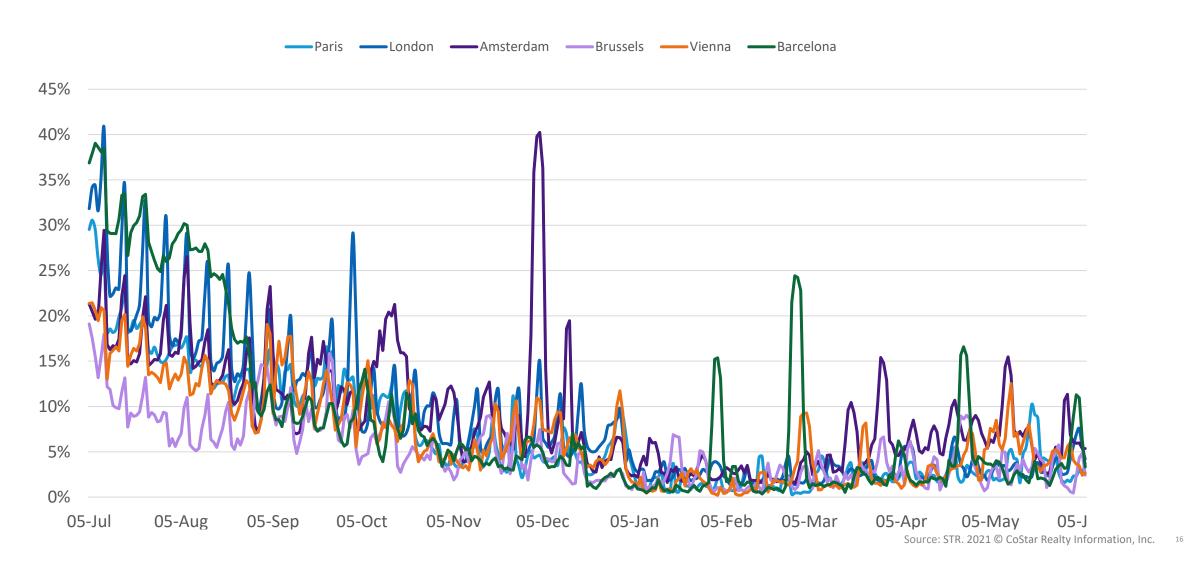


■ 2019 YTD ■ 2020 YTD ■ 2021 YTD



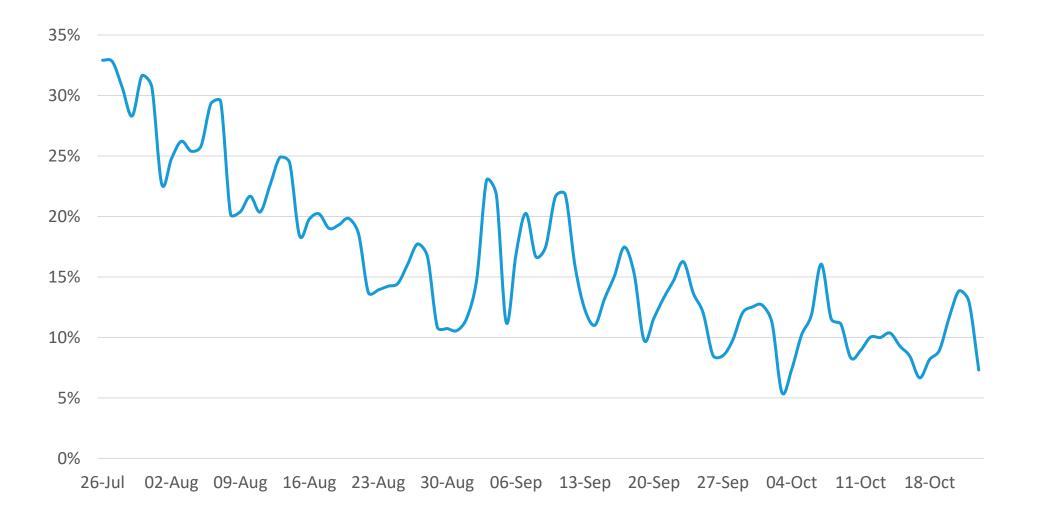
## **Demand compared in different European cities**

Occupancy on the books for the next 365 days as at 26 July 2021



## Vienna - Occupancy on the books for the next 90 days

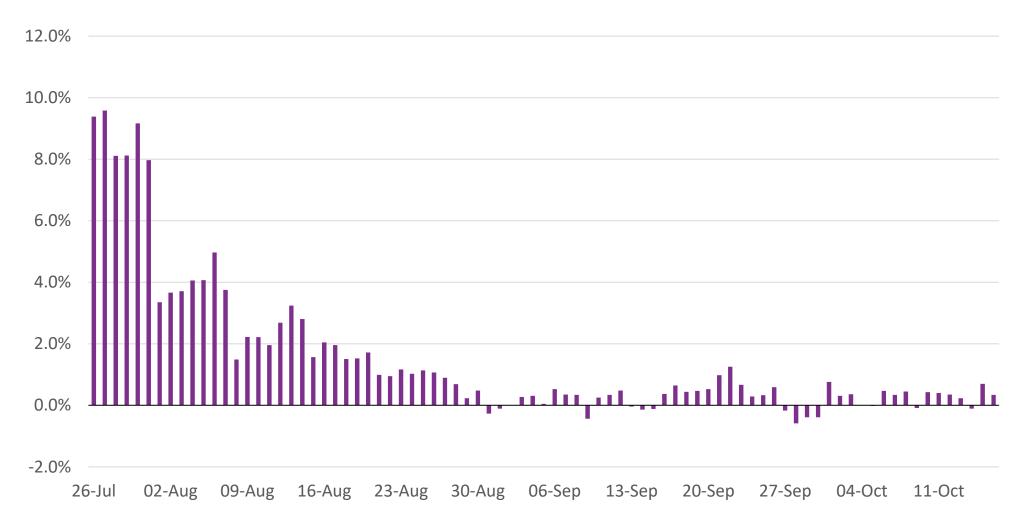
Vienna, BOB for the next 90 days as at 26<sup>th</sup> July 2021





## Vienna - Weekly pickup for the next 83 days

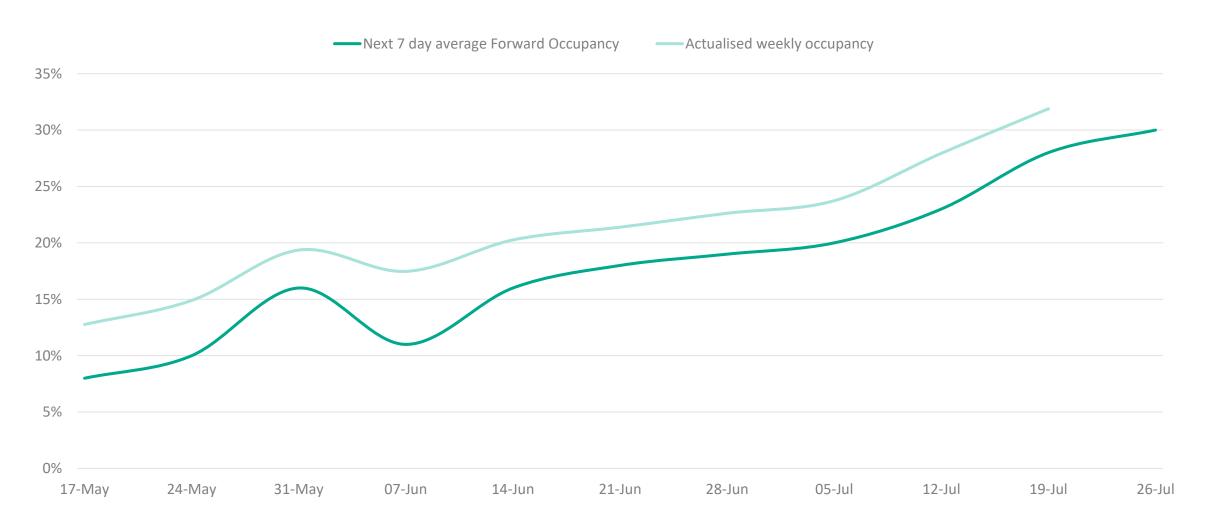
Vienna, Pick up for the next 83 days as at 26 July 2021





### What about Trend data

Vienna, Forward Occupancy Next 7 day average & Actualised Occupancy for the week







## **Benchmarking STR**

## Benchmarking

The process of comparing and analysing your hotel's performance against your competition.

Based on historical data for your chosen competitors and your full local market's performance, you can determine what pricing strategies are working and start making better business decisions.

Benchmarking is the cornerstone of revenue management.

The STAR Report is essential throughout the Revenue Management Lifecycle.

## Analyse

Results to understand where you are

## Monitor

Your progress and refine your strategy Revenue Strategy Cycle

## Identify

Areas for improvement



### STR is independent hotel benchmarking data provider





Collect

Aggregate

Deliver



## Benchmarking Post-Pandemic

### The Next Normal: Hotel Benchmarking Post-Pandemic



#### 01

Go beyond last year – Compare to other years like 2018 or 2019

#### 02

Index your progress against your comp set, market or what matters

#### 03

Group Hotels in other ways



#### 04

Consider weekly benchmarking

#### 05

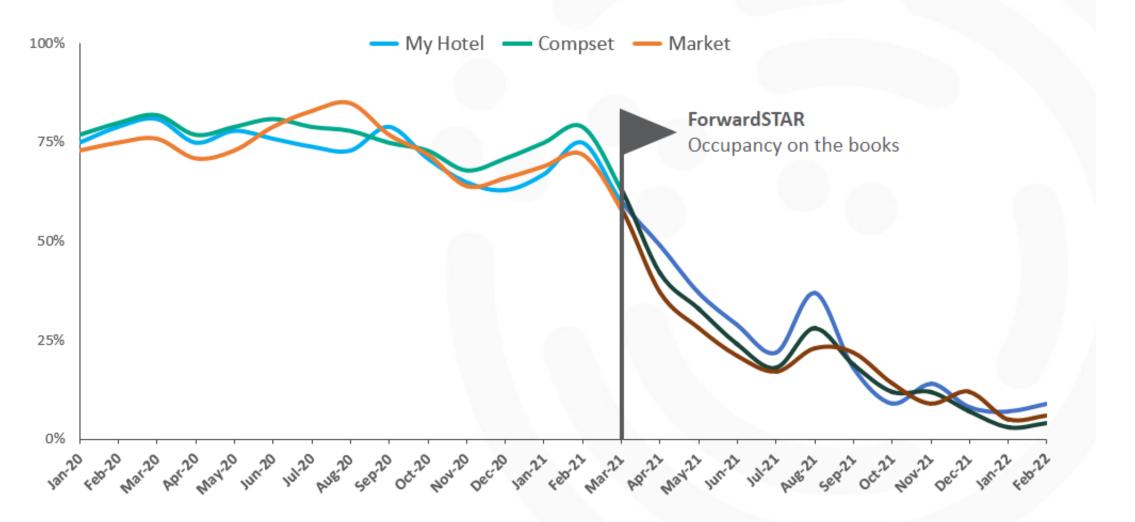
Microbenchmarking: Demand or ADR, depending on day

#### 06

Look at Total Accomodation reports as well, especially Occupancy

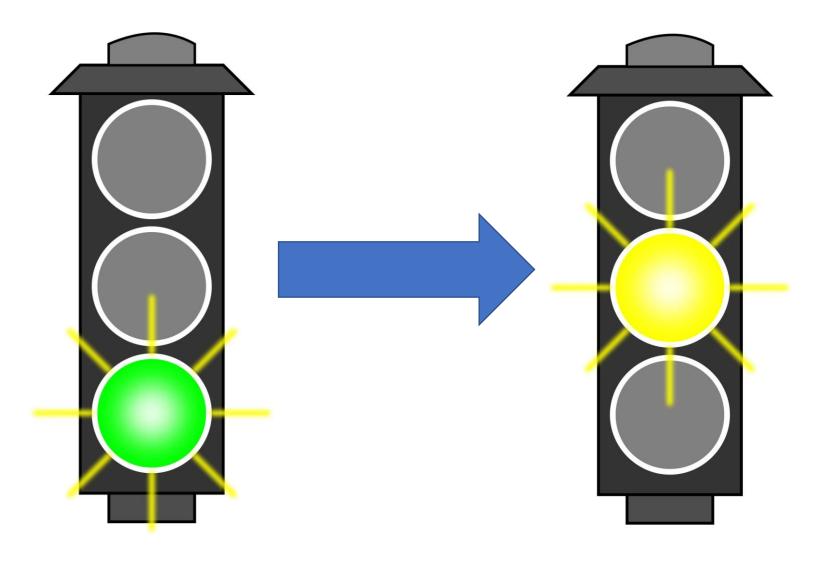
## Looking forward provides a different benchmarking lens





SI





There are good reasons to be cautious

#### **Takeaways**



#### 1 3 COLLABORATE **STAY ALERT ADAPT CELEBRATE** Adapt. Some of your Be ready to capture the Every customer, every Collaborate. We are on demand when it comes. customers may be the win a journey that has an same and some unknown destination different 2 4

## Questions





www.str.com

Typhaine Blanco | tblanco@str.com Denise Seeholzer | dseeholzer@str.com



Source: 2021 STR, LLC / STR Global, Ltd. trading as "STR". © CoStar Realty Information, Inc. Any reprint, use or republication of all or a part of this presentation without the prior written approval of STR is strictly prohibited. Any such reproduction shall specifically credit STR as the source. This presentation is based on data collected by STR. The information in the presentation should not be construed as investment, tax, accounting or legal advice.